

PARTS LIST			
ITEM	QTY	PART NUMBER	DESCRIPTION
1	1	VM-013 / VM-014	LADDER FRAME
2	2	HD-00059	3-8 X 1 SS CAR
3	2	HD-00056	3/8 BRASS FLANGE NUT

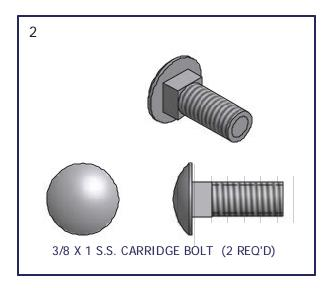
To insure your safety while assembling your Voyager product:

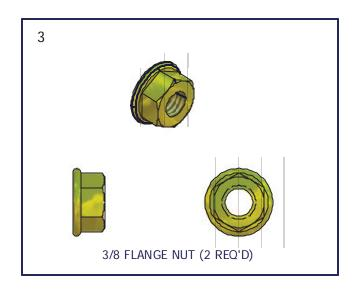
- Fully read and understand the assembly instructions
- Do not assemble this product if items are missing or damaged
- Wear protective gloves, clothing and eye wear when assembling this product

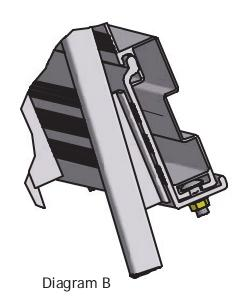
<u>Installation procedure</u>

The following tool will be needed: 9/16" wrench

- 1. Insert head of carriage bolts into raceway on the underside of the rail and slide to desired location on dock. **Per diagram A**.
- 2. Slide ladder bracket into dock rail and put carriage bolts into bracket and attach flange nuts. Per diagram B.
- **3.** Take 9/16" wrench and tighten flange nut.










Diagram A